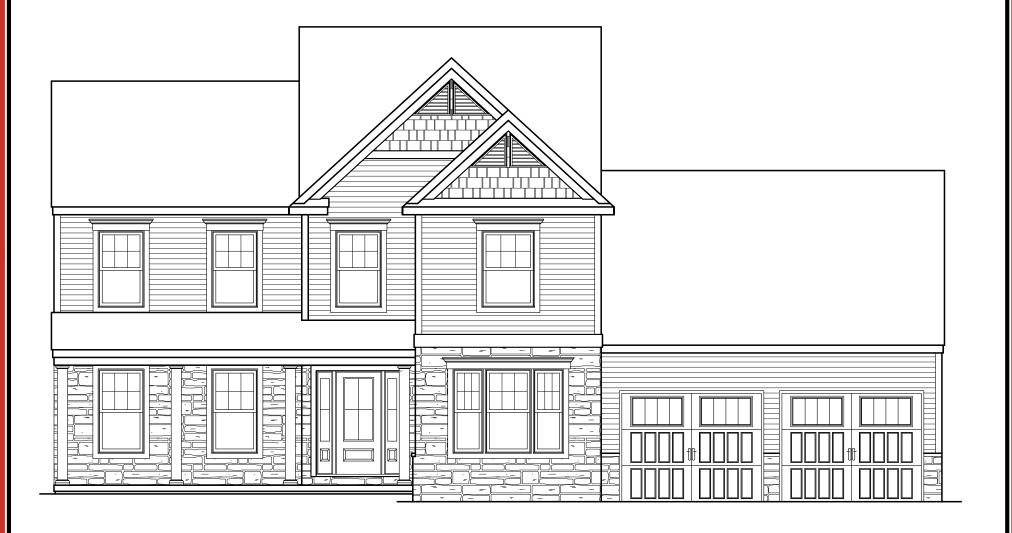




<u>-First Floor Plan - 1,529 sf</u>-

"WARREN"

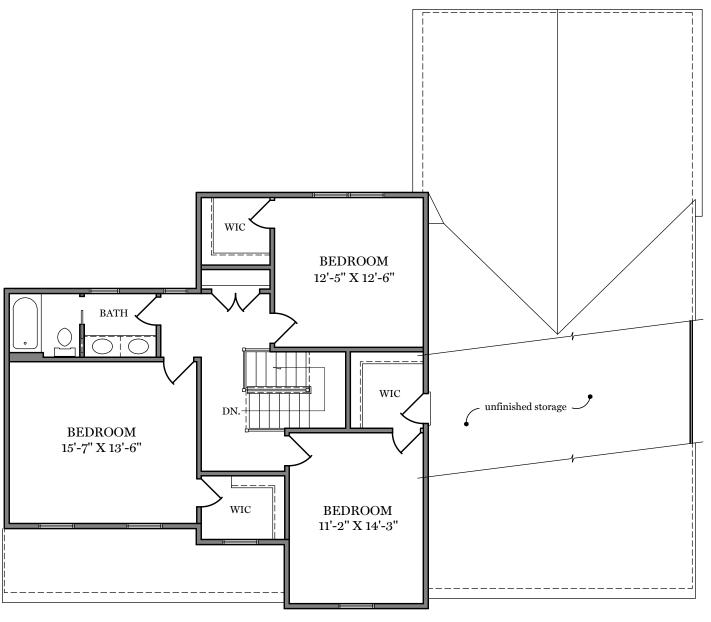
ALL PRINTS ARE FOR ILLUSTRATION PURPOSES AND REPRESENT HOMES IN LANDIS FARM ROOM SIZES ARE APPROXIMATE. CONTACT SALES AGENT FOR MORE INFORMATION





Front Elevation - 2,480 sf ——

ALL PRINTS ARE FOR ILLUSTRATION PURPOSES AND REPRESENT HOMES IN LANDIS FARM ROOM SIZES ARE APPROXIMATE. CONTACT SALES AGENT FOR MORE INFORMATION

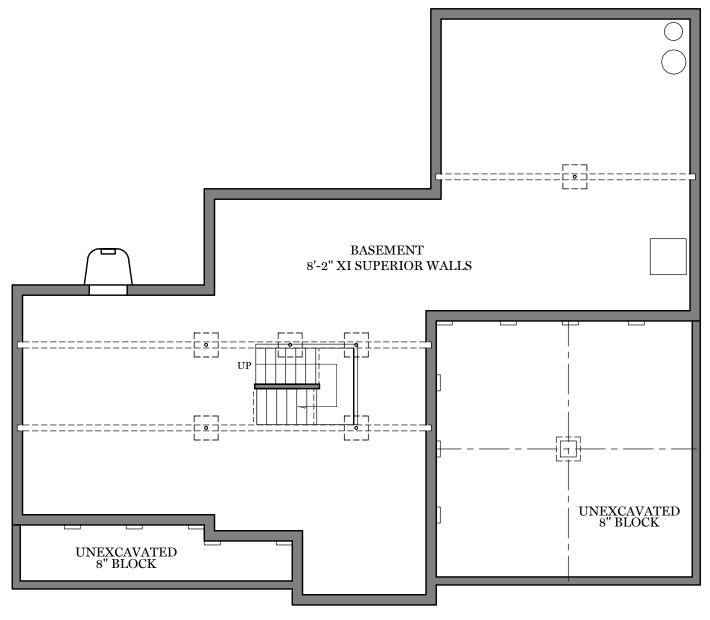




Second Floor Plan - 951 sf

"WARREN"

ALL PRINTS ARE FOR ILLUSTRATION PURPOSES AND REPRESENT HOMES IN LANDIS FARM ROOM SIZES ARE APPROXIMATE. CONTACT SALES AGENT FOR MORE INFORMATION





- Foundation

"WARREN"

ALL PRINTS ARE FOR ILLUSTRATION PURPOSES AND REPRESENT HOMES IN LANDIS FARM ROOM SIZES ARE APPROXIMATE. CONTACT SALES AGENT FOR MORE INFORMATION