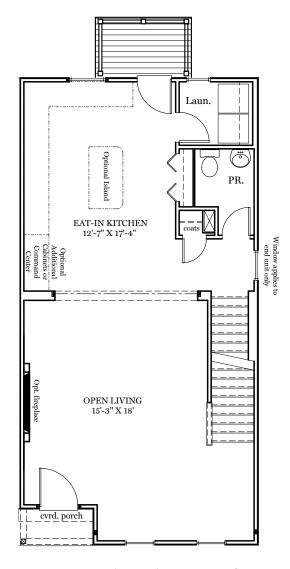
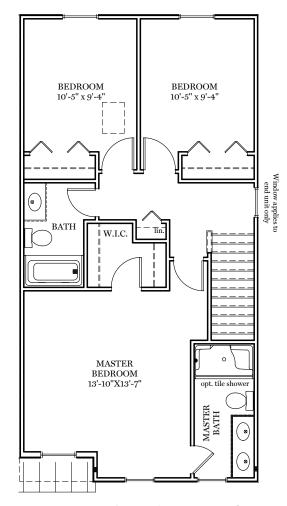


Lower Floor Plan - 320 sf



Living Floor Plan - 769 sf



Upper Floor Plan - 768 sf

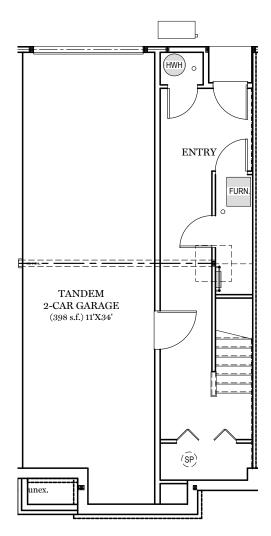
ALL IMAGES ARE FOR ARTISTIC PURPOSES ONLY AND MAY CONTAIN ADDITIONAL FEATURES OR DESIGN OPTIONS NOT AVAILABLE ON ALL HOME PLANS AND IN ALL NEIGHBORHOODS. ROOM SIZE DIMENSIONS AND SQUARE FOOTAGES ARE APPROXIMATE. CONTACT SALES AGENT FOR MORE INFORMATION. TERMS AND CONDITIONS APPLY. HTTPS://EGSTOLTZFUSHOMES.COM/TERMS-AND-CONDITIONS/

PDF LAST UPDATED 08/31/2021

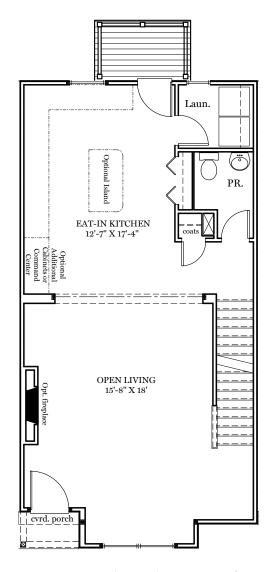


LIME SPRING VILLAGE

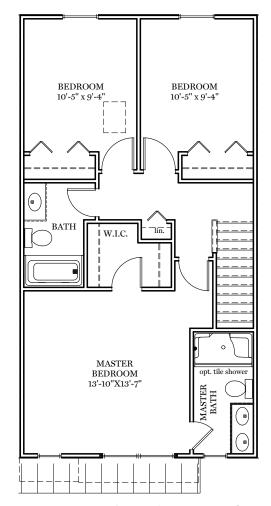
LANDIS SEQUENCE "D"



Lower Floor Plan - 305 sf



Living Floor Plan - 762 sf



Upper Floor Plan - 737 sf

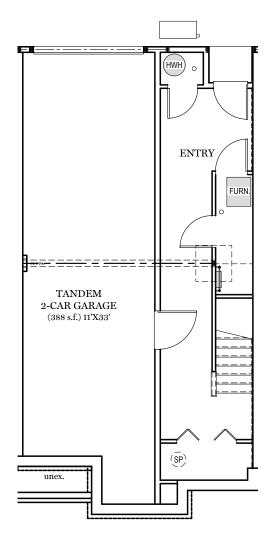
ALL IMAGES ARE FOR ARTISTIC PURPOSES ONLY AND MAY CONTAIN ADDITIONAL FEATURES OR DESIGN OPTIONS NOT AVAILABLE ON ALL HOME PLANS AND IN ALL NEIGHBORHOODS. ROOM SIZE DIMENSIONS AND SQUARE FOOTAGES ARE APPROXIMATE. CONTACT SALES AGENT FOR MORE INFORMATION. TERMS AND CONDITIONS APPLY. HTTPS://EGSTOLTZFUSHOMES.COM/TERMS-AND-CONDITIONS/

PDF LAST UPDATED 08/31/2021

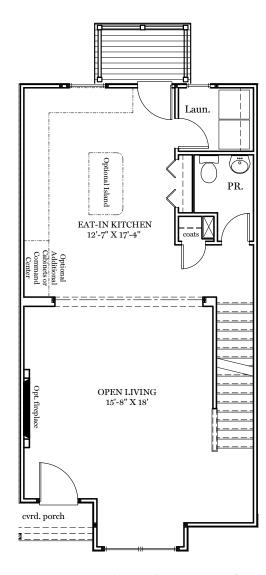


LIME SPRING VILLAGE

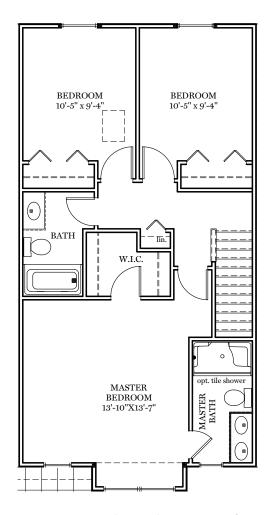
LANDIS SEQUENCE "E"



Lower Floor Plan - 305 sf



Living Floor Plan - 757 sf



Upper Floor Plan - 751 sf

ALL IMAGES ARE FOR ARTISTIC
PURPOSES ONLY AND MAY CONTAIN
ADDITIONAL FEATURES OR DESIGN
OPTIONS NOT AVAILABLE ON ALL
HOME PLANS AND IN ALL
NEIGHBORHOODS. ROOM SIZE
DIMENSIONS AND SQUARE FOOTAGES
ARE APPROXIMATE. CONTACT SALES
AGENT FOR MORE INFORMATION.
TERMS AND CONDITIONS APPLY.
HTTPS://EGSTOLTZFUSHOMES.COM/
TERMS-AND-CONDITIONS/

PDF LAST UPDATED 08/31/2021



LIME SPRING VILLAGE

LANDIS SEQUENCE "F"