

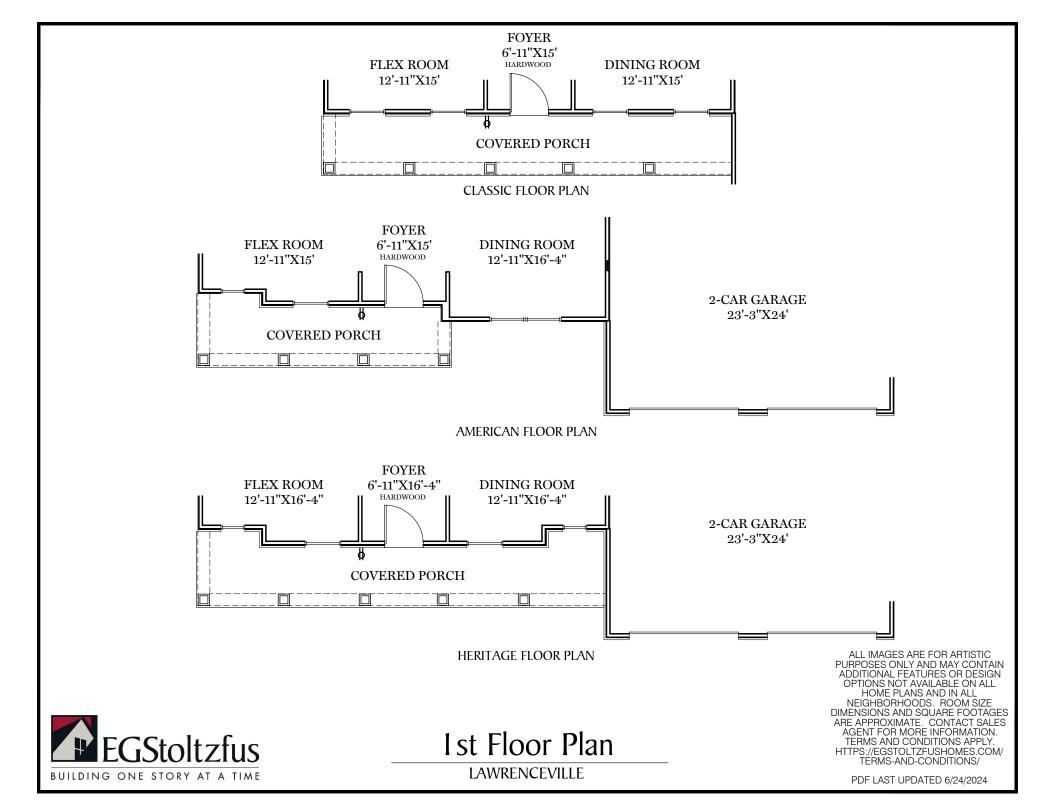
TRADITIONAL** FLOOR PLAN SHOWN

1st Floor Plan - 2,150 sf

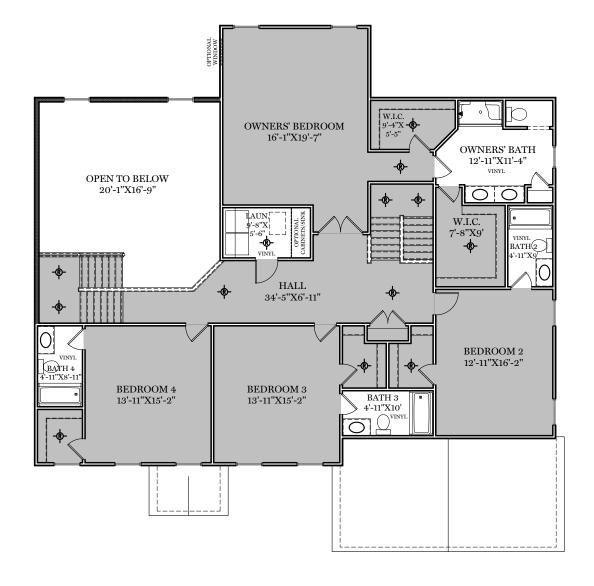
LAWRENCEVILLE

** TRADITIONAL FLOOR PLAN ONLY AVAILABLE IN SELECT COMMUNITIES ALL IMAGES ARE FOR ARTISTIC
PURPOSES ONLY AND MAY CONTAIN
ADDITIONAL FEATURES OR DESIGN
OPTIONS NOT AVAILABLE ON ALL
HOME PLANS AND IN ALL
NEIGHBORHOODS. ROOM SIZE
DIMENSIONS AND SQUARE FOOTAGES
ARE APPROXIMATE. CONTACT SALES
AGENT FOR MORE INFORMATION.
TERMS AND CONDITIONS APPLY.
HTTPS://EGSTOLTZFUSHOMES.COM/
TERMS-AND-CONDITIONS/









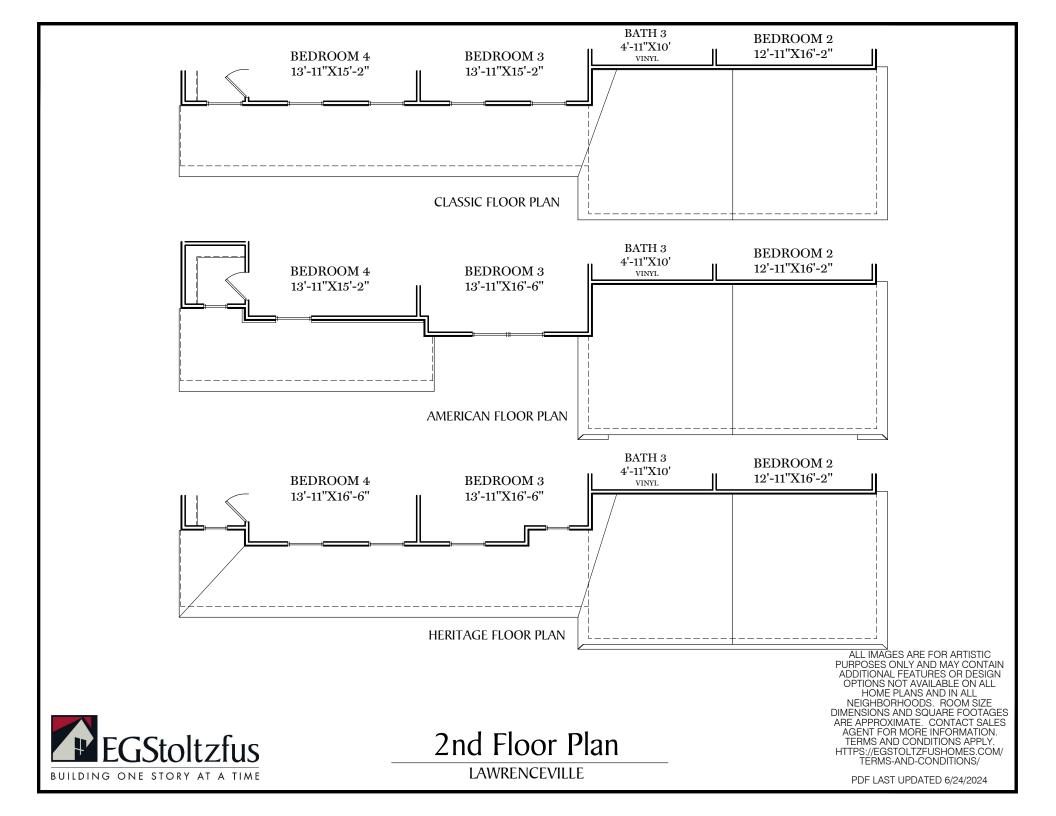


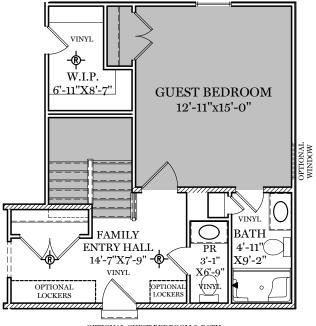
TRADITIONAL** FLOOR PLAN SHOWN

2nd Floor Plan - 2,046 sf

LAWRENCEVILLE

** TRADITIONAL FLOOR PLAN ONLY AVAILABLE IN SELECT COMMUNITIES ALL IMAGES ARE FOR ARTISTIC
PURPOSES ONLY AND MAY CONTAIN
ADDITIONAL FEATURES OR DESIGN
OPTIONS NOT AVAILABLE ON ALL
HOME PLANS AND IN ALL
NEIGHBORHOODS. ROOM SIZE
DIMENSIONS AND SQUARE FOOTAGES
ARE APPROXIMATE. CONTACT SALES
AGENT FOR MORE INFORMATION.
TERMS AND CONDITIONS APPLY.
HTTPS://EGSTOLTZFUSHOMES.COM/
TERMS-AND-CONDITIONS/



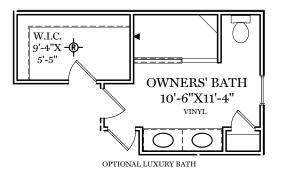


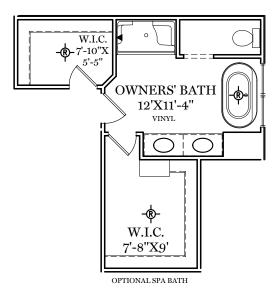
OPTIONAL GUEST BEDROOM & BATH





ALL IMAGES ARE FOR ARTISTIC
PURPOSES ONLY AND MAY CONTAIN
ADDITIONAL FEATURES OR DESIGN
OPTIONS NOT AVAILABLE ON ALL
HOME PLANS AND IN ALL NEIGHBORHOODS. ROOM SIZE DIMENSIONS AND SQUARE FOOTAGES ARE APPROXIMATE. CONTACT SALES AGENT FOR MORE INFORMATION. TERMS AND CONDITIONS APPLY. HTTPS://EGSTOLTZFUSHOMES.COM/ TERMS-AND-CONDITIONS/



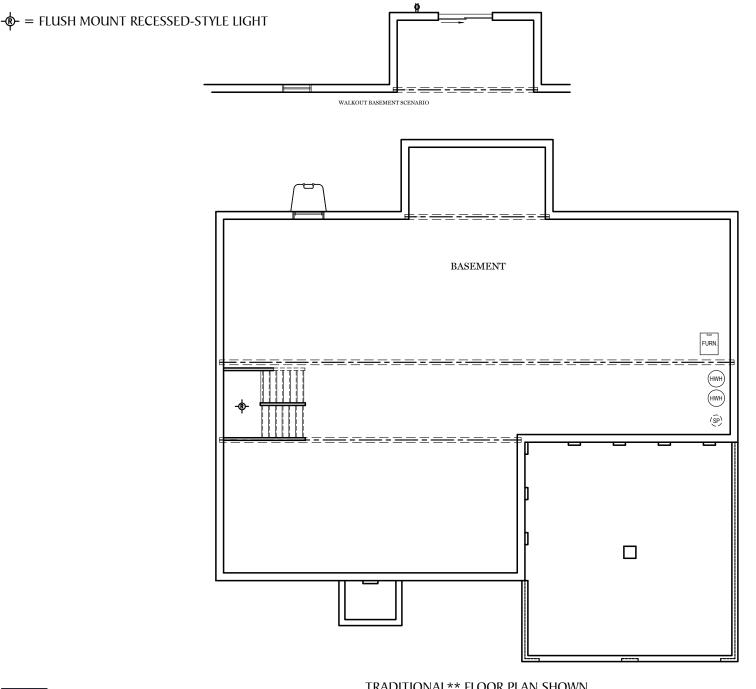




2nd Floor Options

LAWRENCEVILLE

ALL IMAGES ARE FOR ARTISTIC
PURPOSES ONLY AND MAY CONTAIN
ADDITIONAL FEATURES OR DESIGN
OPTIONS NOT AVAILABLE ON ALL
HOME PLANS AND IN ALL
NEIGHBORHOODS. ROOM SIZE
DIMENSIONS AND SQUARE FOOTAGES
ARE APPROXIMATE. CONTACT SALES
AGENT FOR MORE INFORMATION.
TERMS AND CONDITIONS APPLY.
HTTPS://EGSTOLTZFUSHOMES.COM/
TERMS-AND-CONDITIONS/



TRADITIONAL** FLOOR PLAN SHOWN

Foundation

LAWRENCEVILLE

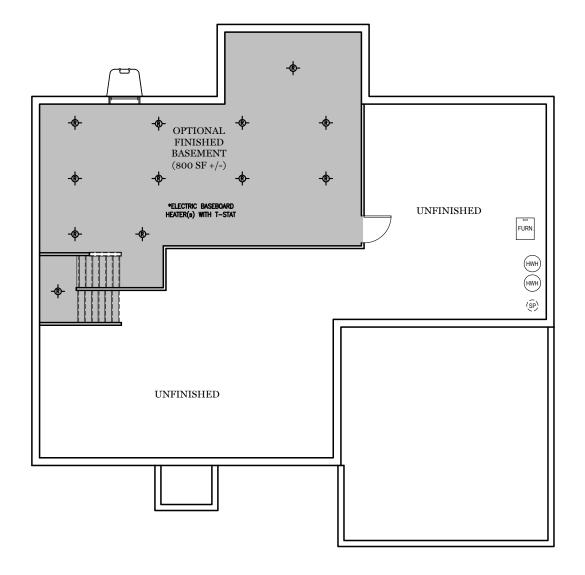
** TRADITIONAL FLOOR PLAN ONLY AVAILABLE IN SELECT COMMUNITIES

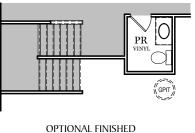
E.G.S. RESERVES THE RIGHT TO RELOCATE MECHANICALS AS REQ. BY SITE CONDITIONS

ALL IMAGES ARE FOR ARTISTIC
PURPOSES ONLY AND MAY CONTAIN
ADDITIONAL FEATURES OR DESIGN
OPTIONS NOT AVAILABLE ON ALL
HOME PLANS AND IN ALL NEIGHBORHOODS. ROOM SIZE DIMENSIONS AND SQUARE FOOTAGES ARE APPROXIMATE. CONTACT SALES AGENT FOR MORE INFORMATION. TERMS AND CONDITIONS APPLY. HTTPS://EGSTOLTZFUSHOMES.COM/ TERMS-AND-CONDITIONS/

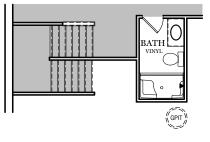








OPTIONAL FINISHEL POWDER ROOM



OPTIONAL FINISHED BATHROOM

ALL IMAGES ARE FOR ARTISTIC
PURPOSES ONLY AND MAY CONTAIN
ADDITIONAL FEATURES OR DESIGN
OPTIONS NOT AVAILABLE ON ALL
HOME PLANS AND IN ALL
NEIGHBORHOODS. ROOM SIZE
DIMENSIONS AND SQUARE FOOTAGES
ARE APPROXIMATE. CONTACT SALES
AGENT FOR MORE INFORMATION.
TERMS AND CONDITIONS APPLY.
HTTPS://EGSTOLTZFUSHOMES.COM/
TERMS-AND-CONDITIONS/

PDF LAST UPDATED 6/24/2024



Finished Basement Options

LAWRENCEVILLE



OPTIONAL EXTENDED COVERED PORCH



TRADITIONAL ELEVATION**



CLASSIC ELEVATION



Elevations

** TRADITIONAL ELEVATION ONLY AVAILABLE IN SELECT COMMUNITIES ALL IMAGES ARE FOR ARTISTIC
PURPOSES ONLY AND MAY CONTAIN
ADDITIONAL FEATURES OR DESIGN
OPTIONS NOT AVAILABLE ON ALL
HOME PLANS AND IN ALL
NEIGHBORHOODS. ROOM SIZE
DIMENSIONS AND SQUARE FOOTAGES
ARE APPROXIMATE. CONTACT SALES
AGENT FOR MORE INFORMATION.
TERMS AND CONDITIONS APPLY.
HTTPS://EGSTOLTZFUSHOMES.COM/
TERMS-AND-CONDITIONS/



AMERICAN ELEVATION



HERITAGE ELEVATION



Elevations

ALL IMAGES ARE FOR ARTISTIC
PURPOSES ONLY AND MAY CONTAIN
ADDITIONAL FEATURES OR DESIGN
OPTIONS NOT AVAILABLE ON ALL
HOME PLANS AND IN ALL
NEIGHBORHOODS. ROOM SIZE
DIMENSIONS AND SQUARE FOOTAGES
ARE APPROXIMATE. CONTACT SALES
AGENT FOR MORE INFORMATION.
TERMS AND CONDITIONS APPLY.
HTTPS://EGSTOLTZFUSHOMES.COM/
TERMS-AND-CONDITIONS/