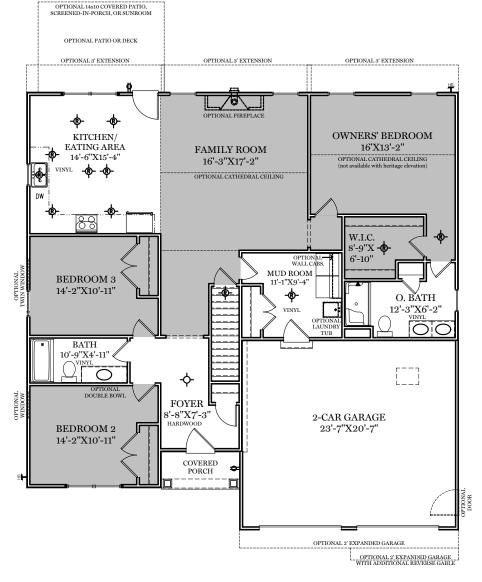


**♦** = EXTERIOR RECEPTACLE

 $^{\sharp}$  = exterior hose bibb

-- FLUSH MOUNT RECESSED-STYLE LIGHT

- = CEILING LIGHT



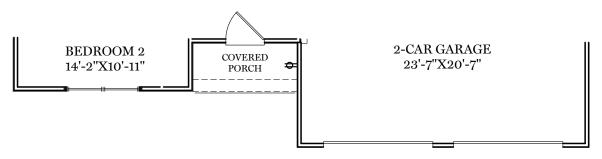
TRADITIONAL\*\* & CLASSIC FLOOR PLAN SHOWN

1st Floor Plan - 1,684 sf

LAUREL

\*\* TRADITIONAL FLOOR PLAN ONLY AVAILABLE IN SELECT COMMUNITIES ALL IMAGES ARE FOR ARTISTIC
PURPOSES ONLY AND MAY CONTAIN
ADDITIONAL FEATURES OR DESIGN
OPTIONS NOT AVAILABLE ON ALL
HOME PLANS AND IN ALL
NEIGHBORHOODS. ROOM SIZE
DIMENSIONS AND SQUARE FOOTAGES
ARE APPROXIMATE. CONTACT SALES
AGENT FOR MORE INFORMATION.
TERMS AND CONDITIONS APPLY.
HTTPS://EGSTOLTZFUSHOMES.COM/
TERMS-AND-CONDITIONS/



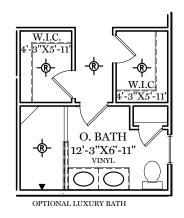


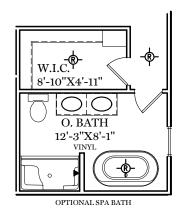
AMERICAN & HERITAGE FLOOR PLAN



1 st Floor Plan

ALL IMAGES ARE FOR ARTISTIC
PURPOSES ONLY AND MAY CONTAIN
ADDITIONAL FEATURES OR DESIGN
OPTIONS NOT AVAILABLE ON ALL
HOME PLANS AND IN ALL
NEIGHBORHOODS. ROOM SIZE
DIMENSIONS AND SQUARE FOOTAGES
ARE APPROXIMATE. CONTACT SALES
AGENT FOR MORE INFORMATION.
TERMS AND CONDITIONS APPLY.
HTTPS://EGSTOLTZFUSHOMES.COM/
TERMS-AND-CONDITIONS/

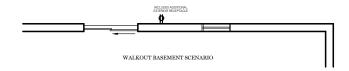







1st Floor Options
LAUREL

ALL IMAGES ARE FOR ARTISTIC
PURPOSES ONLY AND MAY CONTAIN
ADDITIONAL FEATURES OR DESIGN
OPTIONS NOT AVAILABLE ON ALL
HOME PLANS AND IN ALL
NEIGHBORHOODS. ROOM SIZE
DIMENSIONS AND SQUARE FOOTAGES
ARE APPROXIMATE. CONTACT SALES
AGENT FOR MORE INFORMATION.
TERMS AND CONDITIONS APPLY.
HTTPS://EGSTOLTZFUSHOMES.COM/
TERMS-AND-CONDITIONS/





TRADITIONAL\*\* FLOOR PLAN SHOWN

## Foundation

LAUREL

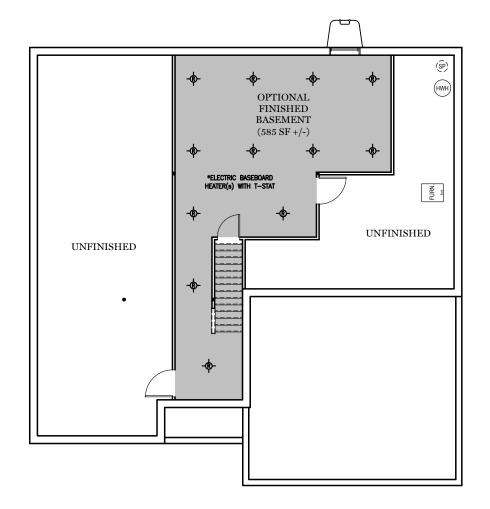
\*\* TRADITIONAL FLOOR PLAN ONLY AVAILABLE IN SELECT COMMUNITIES

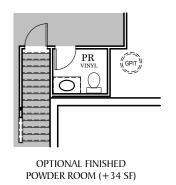
## E.G.S. RESERVES THE RIGHT TO RELOCATE MECHANICALS AS REQ. BY SITE CONDITIONS

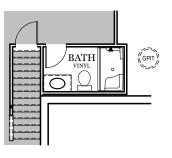
ALL IMAGES ARE FOR ARTISTIC
PURPOSES ONLY AND MAY CONTAIN
ADDITIONAL FEATURES OR DESIGN
OPTIONS NOT AVAILABLE ON ALL
HOME PLANS AND IN ALL
NEIGHBORHOODS. ROOM SIZE
DIMENSIONS AND SQUARE FOOTAGES
ARE APPROXIMATE. CONTACT SALES
AGENT FOR MORE INFORMATION.
TERMS AND CONDITIONS APPLY.
HTTPS:/EGSTOLTZFUSHOMES.COM/
TERMS-AND-CONDITIONS/











OPTIONAL FINISHED BATHROOM (+50 SF)



Finished Basement Options
LAUREL

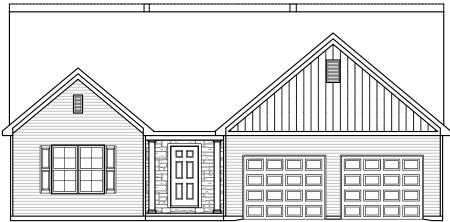
ALL IMAGES ARE FOR ARTISTIC
PURPOSES ONLY AND MAY CONTAIN
ADDITIONAL FEATURES OR DESIGN
OPTIONS NOT AVAILABLE ON ALL
HOME PLANS AND IN ALL
NEIGHBORHOODS. ROOM SIZE
DIMENSIONS AND SQUARE FOOTAGES
ARE APPROXIMATE. CONTACT SALES
AGENT FOR MORE INFORMATION.
TERMS AND CONDITIONS APPLY.
HTTPS://EGSTOLTZFUSHOMES.COM/
TERMS-AND-CONDITIONS/



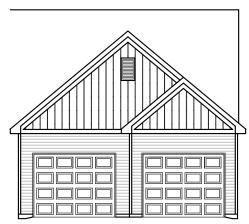


OPTIONAL 2' EXPANDED GARAGE WITH ADDITIONAL REVERSE GABLE





**CLASSIC ELEVATION** 



OPTIONAL 2' EXPANDED GARAGE WITH ADDITIONAL REVERSE GABLE

ALL IMAGES ARE FOR ARTISTIC PURPOSES ONLY AND MAY CONTAIN ADDITIONAL FEATURES OR DESIGN OPTIONS OF ANNA AND ELEMAN HOME PLANS AND IN ALL NEIGHBORHOODS. ROOM SIZE DIMENSIONS AND SQUARE FOOTAGES ARE APPROXIMATE. CONTACT SALES AGENT FOR MORE INFORMATION. TERMS AND CONDITIONS APPLY. HTTPS://EGSTOLTZFUSHOMES.COM/ TERMS-AND-CONDITIONS/

PDF LAST UPDATED 5/12/2025



Elevations

LAUREL

\*\* TRADITIONAL ELEVATION ONLY AVAILABLE IN **SELECT COMMUNITIES** 

ROOFLINES FOR OPTIONAL 3' EXTENSIONS



AMERICAN ELEVATION



OPTIONAL 2' EXPANDED GARAGE WITH ADDITIONAL REVERSE GABLE



HERITAGE ELEVATION



OPTIONAL 2' EXPANDED GARAGE WITH ADDITIONAL REVERSE GABLE

ALL IMAGES ARE FOR ARTISTIC
PURPOSES ONLY AND MAY CONTAIN
ADDITIONAL FEATURES OR DESIGN
OPTIONS NOT AVAILABLE ON ALL
HOME PLANS AND IN ALL
NEIGHBORHOODS. ROOM SIZE
DIMENSIONS AND SQUARE FOOTAGES
ARE APPROXIMATE. CONTACT SALES
AGENT FOR MORE INFORMATION.
TERMS AND CONDITIONS APPLY.
HTTPS://EGSTOLTZFUSHOMES.COM/
TERMS-AND-CONDITIONS/

PDF LAST UPDATED 5/12/2025



Elevations